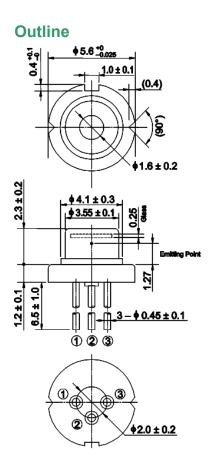


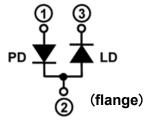
# HL6362MG-A/63MG-A

640nm/45mW AlGaInP Laser Diode

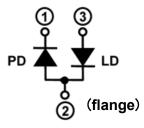


## Internal Circuit

HL6362MG-A



HL6363MG-A



(unit:mm)

#### **Features**

- Visible light output: 640nm Typ.
- Optical output power: 40mW (CW)
- Single transverse mode
- Low operating current: 90mA Typ.
- Low operating voltage: 2.6V Max.
- Operating temperature: +50°C
- TE mode oscillation

## **Application**

- Laser leveler
- Laser scanner
- Light source of optical equipments

# HL6362MG-A/63MG-A

Data Sheet

## Absolute Maximum Ratings (Tc=25°C)

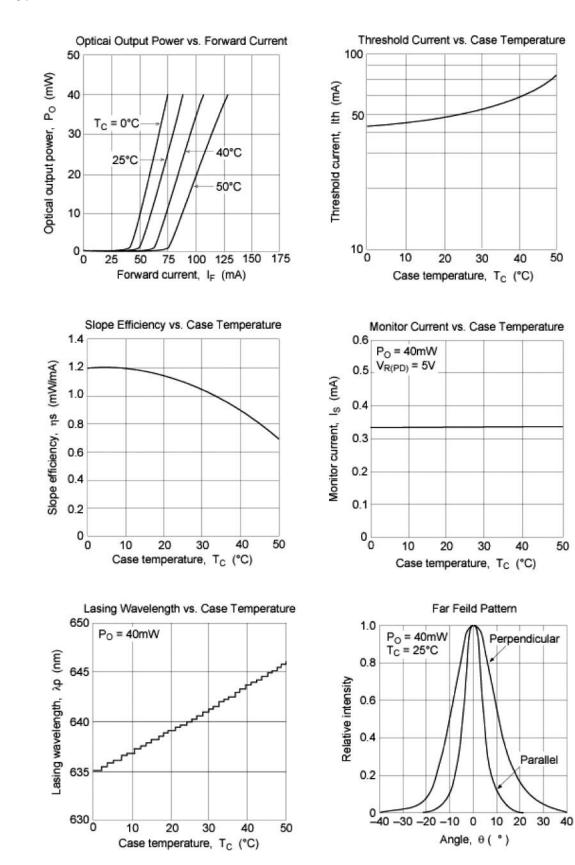
ltem	Symbol	Ratings	Unit
Optical output power	Ро	45	mW
LD Reverse Voltage	VR(LD)	2	V
PD Reverse Voltage	Vr(pd)	30	V
Operating Temperature	Topr	-10 ~ +50	°C
Storage Temperature	Tstg	-40 ~ +85	°C

## **Optical and Electrical Characteristics (Tc=25°C)**

Parameter	Symbol	Min	Тур	Мах	Unit	Test Condition
Threshold current	lth	-	45	60	mA	-
Operating current	Іор	-	90	110	mA	Po=40mW
Operating voltage	Vop	-	2.4	2.6	V	Po=40mW
Beam divergence Parallel to the junction	θ//	7	10	13	o	Po=40mW, FWHM
Beam divergence Perpendicular to the junction	θ⊥	16	21	24	o	Po=40mW, FWHM
Lasing Wavelength	λρ	-	640	643	nm	Po=40mW
Monitor Current	ls	0.15	0.30	0.60	mA	Po=40mW, Vr(PD)=5V

Data Sheet

50



## **Typical Characteristic Curves**

## HL6362MG-A/63MG-A

Data Sheet

## Cautions

1.Ushio Inc.(Ushio) neither warrants nor grants licenses of any our lights or any third party's patent, copyright, trademark, or other intellectual property rights for information contained in this document, Ushio bears no responsibility for problems that may arise with third party's right, including intellectual property rights, in connection with use of the information contained in this document.

2. Products and product specifications may be subject to change without notice. Confirm that you have received the latest product standards or specifications before final design, purchase or use.

3. Ushio makes every attempt to ensure that its products are of high quality and reliability. However, contact our sales office before using the product in an application that demands especially high quality and reliability or where its failure or malfunction may directly threaten human life or cause risk of bodily injury, such as aerospace, aeronautics, nuclear power, combustion control, transportation, traffic safety equipment or medical equipment for life support.

4. Design your application so that the products is used within the ranges guaranteed by Ushio. Particularly for maximum rating, operating supply voltage range, heat radiation characteristics, installation conditions and other characteristics. Ushio bears no responsibility for failure or damage when used beyond the guaranteed ranges. Even within the guaranteed ranges, consider normally foreseeable failure rates or failure modes in semiconductor devices and employ systemic measures such as fail-safes, so that the equipment incorporating Ushio product does not cause bodily injury, fire or other consequential damage due to operation of the Ushio product.

5. This product is not designed to be radiation resistant.

6. No one is permitted to reproduce or duplicate, in any form, the whole or part of this document without written approval from Ushio.

7. Contact our sales office for any questions regarding this document or Ushio products.

1. The laser light is harmful to human body especially to eye no matter what directly or indirectly. The laser beam shall be observed or adjusted through infrared camera or equivalent.

2. This product (without violet laser diode) contains gallium arsenide (GaAs), which may seriously endanger your health even at very low doses. Please avoid treatment which may create GaAs powder or gas, such as disassembly or performing chemical experiments, when you handle the product. When disposing of the product, please follow the laws of your country and separate it from other waste such as industrial waste and household garbage.

#### **Important Notice**

Performance figures, data and any illustrative material provided in this data sheet are typical and must be specifically confirmed in writing by Ushio before they become applicable to any particular order or contract. In accordance with the Ushio policy of continuous improvement specifications may change without notice. Further details are available from any Ushio sales representative.



Caution - use of controls or adjustments or performance of procedures other than those specified herein may result in hazardous radiation exposure.

### **Disclaimer**

Product specifications and data shown in this product catalog are subject to change without notice for the purposes of improving product performance, reliability, design, or otherwise.

Product data and parameters in this catalog are typical values based on reasonably up-to-date measurements. Product data and parameters may vary by user application and over time.

Products shown in this catalog are intended to be used for general electronic equipment. Products are not guaranteed for applications where product malfunction or failure may cause personal injury or death, including but not limited to life-supporting / saving devices, medical devices, safety devices, airplanes, aerospace equipment, automobiles, traffic control systems, and nuclear reactor control systems.



USHIO INC. www.ushio.co.jp