# VPSL Laser Device VPSL-0850-005-x-5-A/B



## Description

The VPSL-0850-005-x-5-A/B is an 850nm laser diode useful for applications such as laser printers, measurement equipment, free space optical communications, and other infrared based optical systems. A diffraction- limited and circular wavefront is accomplished through the integration of our beam correcting optic that creates a Virtual Point Source. Hermetic sealing of the package assures high reliability.

## Features

- Built-in monitor photodiode.
- Typically 9 degree Circular, diverging beam, NA approximately 0.11
- Diffraction limited performance
- 5mW CW optical power
- Standard 5.6mm form factor

# Absolute Maximum Ratings (T<sub>c</sub>=case temperature=25°C)

Item	Symbol	Rated Value	Unit
Optical output power	Po	7	mW
LD reverse voltage	V <sub>R</sub> (LD)	2	V
PD reverse voltage	V <sub>R</sub> (PD)	30	V
Operating Temperature	Topr	-10 ~ +60	°C
Storage Temperature	Tstg	-40 ~ +85	°C

## **Optical and Electrical Characteristics** (T<sub>C</sub>=case temperature=25°C)

Item	Symbol	Min	Тур	Max	Unit	Test Conditions
Optical output power	Po	-	-	5	mW	
Threshold current	$I_{th}$	5	10	20	mA	
Operating current	I <sub>op</sub>	15	20	30	mA	P <sub>O</sub> =5mW
Operating voltage	V <sub>op</sub>	-	1.9	2.5	V	P <sub>O</sub> =5mW
Slope Efficiency	$dP_O/dI_{op}$	0.4	0.7	0.9	mW/m	P <sub>0</sub> =2-5mW
Lasing wavelength	$\lambda_{\mathrm{p}}$	845	850	855	nm	
Circularity	φ		-	0.8:1.25	ratio	$P_0 = 5 mW @e^{-2}$
Beam divergence	θ	7	9	12	deg	
Off axis angle	$\Delta \theta$	-	-	±3	deg	
Monitor current	Is	0.2	0.4	0.6	mA	mA/mW

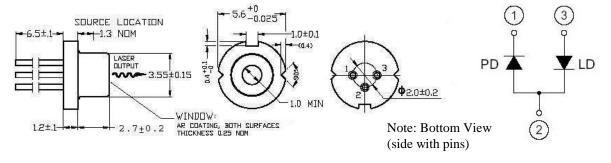
Specifications are subject to change without notice. Each purchased CircuLaser is provided with test data. Please refer to this data before using the CircuLaser.

BSR157 12/29/2014

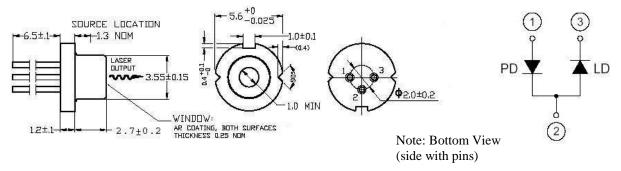


## Package Detail, Mechanical & Electrical – VPSL-0850-005-x-5-A/B

# **A PINOUT PACKAGE**



## **B PINOUT PACKAGE**



## Handling Care and Precautions for Use of VPSL Diodes

### 1. Absolute Maximum Ratings

Do not exceed, *even momentarily*, the maximum ratings (see page 1, table). When a VPSL diode is driven in excess of it's maximum ratings, it can cause at minimum a considerable reduction in reliability, and potentially instantaneous failure. a. VPSL diodes may be damaged by surge currents generated at power on-off operation. Check on the transient characteristics of the power supply to make sure that such surges do not exceed the maximum ratings. b. The maximum ratings are specified for a case temperature of 25°C. Designs should be made to work well within this

temperature range. As the case temperature goes up, power dissipation as well as maximum light output power is reduced.

#### 2. Soldering Conditions

Maximum solder-tip temperature is 260°C and soldering time must be within 3.0 seconds. A minimum solder clearance of 1.6mm should be maintained from the root of the lead.

### 3. Prevention of Breakdown due to Static Electricity

VPSL diodes may be adversely affected by static electricity and surge currents and, consequently, cause breakdown of the diode and reduction of reliability unless the following precautions are taken:

a. Power supplies, installation and measuring equipment should be grounded. A noise filter or noise-cut transformer should be provided on any power supply inputs.

b. Anyone working with a VPSL diode should be grounded through high resistance (500 K Ohm - 1M Ohm) by means of a BSR157 12/29/2014

# VPSL Laser Device VPSL-0850-005-x-5-A/B



ground strap and wrist band (for example).

c. Soldering irons should be grounded to protect laser diodes from voltage leaks.

d. During operation of the VPSL diode, working clothes, hats, and shoes should be static-protected. Cotton-based clothing is preferred.

e. Any container for carriage and storage should be static-protected.

f. Avoid using laser diodes in an environment where high frequency surge currents may be generated by an inductive electric field (such as a fluorescent lamp). These fields can also cause breakdown or deterioration of the laser diode.

#### 4. Package Handling

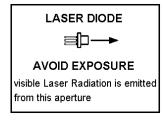
a. The laser diode package should not be cut off, reworked, or deformed. Do not hold the cap of the VPSL diode tightly, otherwise it may induce cracks or damage to the window glass.

b. Do not touch the surface of the window glass. Any scratch or contamination may result in reduction of optical characteristics.

c. Remove small contaminates on the surface softly using a cotton tip stick with a small amount of methyl alcohol.

#### 5. Safety

The output light from laser diodes is harmful to a human body even if it is invisible. Avoid looking at the output light of a VPSL diode directly, or even indirectly through a lens during operation. Observance of operation should be through an infrared TV camera or related equipment. Refer to IEC 825-1 and 21 CFR 1040.10-1040.11 as a radiation safety standard for laser products.





BSR157 12/29/2014