VPS Laser Device VPSL-0850-050-X-5-A/B



Description

The VPSL-0850-050-X-5-A/B is a high power, 850nm laser diode useful for applications such as laser printers, measurement equipment, free space optical communications, and other infrared based optical systems. A diffraction- limited and circular wavefront is accomplished through the integration of our beam correcting optic that creates a Virtual Point Source. Hermetic sealing of the package assures high reliability.

Features

- Integrated monitor photodiode.
- Single Transverse mode
- Diffraction limited performance
- 50mW optical power
- Standard 5.6mm form factor

Absolute Maximum Ratings (T_C=case temperature=25°C) *

Item	Symbol	Rated Value	Unit
Optical output power	Po	50	mW
LD reverse voltage	V _R (LD)	2	V
PD reverse voltage	V _R (PD)	30	V
Operating Temperature	Topr	-10 ~ +60	°C
Storage Temperature	Tstg	-40 ~ +85	°C

Optical and Electrical Characteristics (T_C=case temperature=25°C) *

Item	Symbol	Min	Тур	Max	Unit	Test Conditions
Threshold current	I _{th}		20	40	mA	
Operating current	I _{op}	-	75	100	mA	Po= 50mW
Operating voltage	V_{op}	-	1.9	2.4	V	Po= 50mW
Optical output power	Po	-	-	50	mW	
Slope Efficiency	dP_O/dI_{op}	-	0.95	-	mW/mA	@25°C
Lasing wavelength	λ_{p}	848	852	862	nm	Po= 50mW
Circularity	φ		-	0.8:1.25	ratio	$Po=50mW @e^{-2}$
Beam divergence	θ	6	9	12	deg	Po= 50mW, FWHM
Off axis angle	Δθ	-	-	±3	deg	
Monitor current	Is	0.1	0.25	0.5	mA	mA/mW

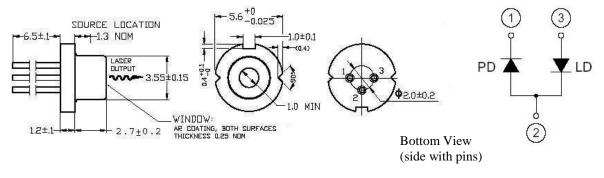
Specifications are subject to change without notice. Each purchased VPS is provided with test data. Please refer to this data before using the VPS.

BSR157 12/29/2014

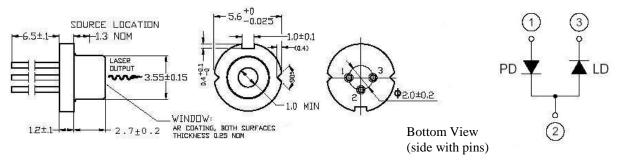


Package Detail, Mechanical & Electrical – VPSL-850-050-x-5-A/B

A PINOUT PACKAGE



B PINOUT PACKAGE



Handling Care and Precautions for Use of VPS Diodes

1. Absolute Maximum Ratings

Do not exceed, *even momentarily*, the maximum ratings (see page 1, table). When a FiberMax module is driven in excess of it's maximum ratings, it can cause at minimum a considerable reduction in reliability, and potentially instantaneous failure.

a. FiberMax modules may be damaged by surge currents generated at power on-off operation. Check on the transient characteristics of the power supply to make sure that such surges do not exceed the maximum ratings.

b. The maximum ratings are specified for a case temperature of 25°C. Designs should be made to work well within this temperature range. As the case temperature goes up, power dissipation as well as maximum light output power is reduced.

2. Soldering Conditions

Maximum solder-tip temperature is 260°C and soldering time must be within 3.0 seconds. A minimum solder clearance of 1.6mm should be maintained from the root of the lead.

BSR157 12/29/2014

VPS Laser Device VPSL-0850-050-X-5-A/B



3. Prevention of Breakdown due to Static Electricity

FiberMax modules may be adversely affected by static electricity and surge currents and, consequently, cause breakdown of the module and reduction of reliability unless the following precautions are taken:

a. Power supplies, installation and measuring equipment should be grounded. A noise filter or noise-cut transformer should be provided on any power supply inputs.

b. Anyone working with a FiberMax module should be grounded through high resistance (500 K Ohm - 1M Ohm) by means of a ground strap and wrist band (for example).

c. Soldering irons should be grounded to protect laser modules from voltage leaks.

d. During operation of the FiberMax module, working clothes, hats, and shoes should be static-protected. Cottonbased clothing

is preferred.

e. Any container for carriage and storage should be static-protected.

f. Avoid using laser modules in an environment where high frequency surge currents may be generated by an inductive electric field (such as a fluorescent lamp). These fields can also cause breakdown or deterioration of the laser module.

4. Package Handling

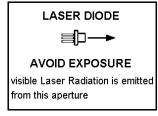
a. The laser module package should not be cut off, reworked, or deformed. Care should be taken when handling the fiber to avoid kinking it.

b. Do not touch the ferrule end. Any scratch or contamination may result in reduction of optical characteristics.

c. Remove small contaminates on the ferrule surface carefully using a soft cotton tip stick with a small amount of methyl alcohol.

5. Safety

The output light from laser modules is harmful to a human body even if it is invisible. Avoid looking at the output light of a FiberMax module directly, or even indirectly through a lens during operation. Observance of operation should be through an infrared TV camera or related equipment. Refer to IEC 825-1 and 21 CFR 1040.10-1040.11 as a radiation safety standard for laser products.





BSR157 12/29/2014